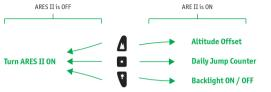
OUICK START GUIDE

Т



Quick Buttons	
Press and hold button for 5 seconds	

Τ



Т



Ι

Performing ACCESS to Settings ES-10 and E S - 1 0 1 - 2 3 TE 0 1 - 23 20.18 12 12 488 -iĽ --Perform ACCESS to Press Release Settings --- hold for 5 seconds---Logbook and Jump Info Window

T

REV | #1.15



ARES II - QUICK START & ROAD MAP

Т

Ι

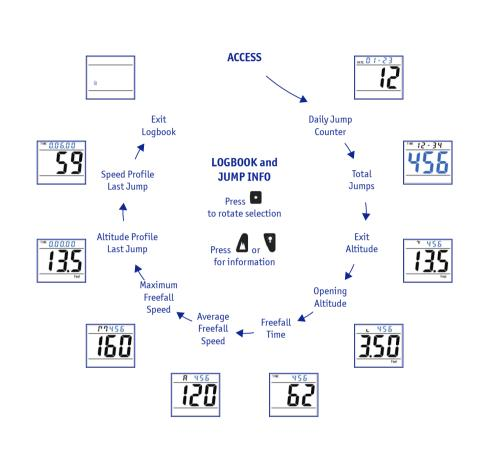
I

Τ

ARES II - QUICK START & ROAD MAP

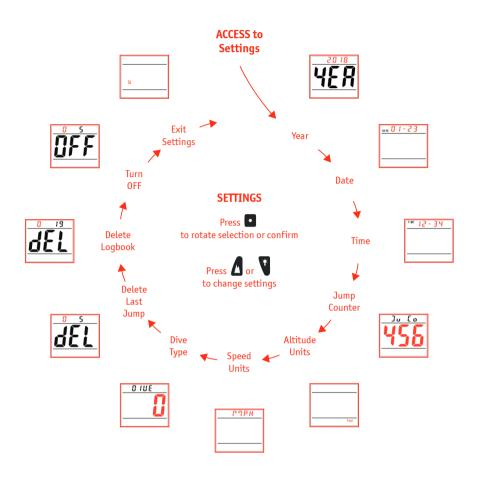
T

Т



Т

1



Т

Τ

I —

Τ